

Green Lake County 4-H Record Book



Year

Introduction

Attach or draw a photo of yourself in the space above.

Hello, my name is									
I am a member of the		4-H Club.							
I have been in 4-H for	_ years. I completed grade	_at							
School during this 4-H year. My parents/guardians are									
I certify that I have completed this record b any section of this book for me.	book on my own. My parent/guardian	may have assisted me, but they did not complete							
Member Signature:		Date:							
Parent/Guardian Signature:		Date:							



Table of Contents



Your Record Book is a complete picture of your 4-H year and is part of the Achievement Requirements in 4-H. It is to be entirely the work of the member. If you need help, please ask your parent, general or project leader.

- Introduction Page
- Table of Contents
- Community Service Experiences
- Activities and Awards
- Club Activity Summary
- County and Beyond Activity Summary
- Activity Story on one club, county, state, or national activity
- Project Summary
- Project Story (complete for at least one project)
- Financial Record (complete for at least one project)
- 5 and 10 Year Project Story (if applying)
- County Level Qualifications Sheet
- Scoring Sheet
- County Award Selection and Nomination Sheet



4-H Community Service Experiences



List your 4-H citizenship/community service experiences from this 4-H year. Include

activities that contribute to the welfare of your club, members or community and discuss what you did. Pictures, newspaper clippings and other materials directly related to you may be added to help tell your story; these must be placed directly behind this sheet in your record book. All activities/service mentioned here must be 4-H activities only.

Date	Activity	Share What You Did



4-H Activities and Awards



These are permanent record pages and should contain the projects and activities you have participated in during your total 4-H career. Keep in your record book from year to year.

Year→							
4-H Projects							

Year→							
Club Activities							
Officer							
Demonstration/Talk							
Recreation							
Community Service							
Club Tour			 				
Club Picnic			 				
Club Trip			 				
Other:							
Other:							
Other:							
Other:							
Other:							
Other:							
Other:							
Other:							
Other:							
						•	
County Activities							
4-H Summer Camp							
Super Saturday							
Cloverbud Workshop							
Dog Obedience							
Archery							
4-H Ambassador							
Other:							
Other:							
Other:							
Other:							
Other:							
Other:							
Other:							
Other:							

Year→							
State and National Activities							
Space Camp					 		
American Spirit Experience					 		
4-H & Youth Conference					 		
Citizenship Washington Focus							
National 4-H Congress					 		
National 4-H Conference							
4-H Drama Company							
4-H Communications Team							
4-H Art Beat							
4-H Arts Camp							
4-H Art Team							
Area Animal Science Days							
Wisconsin 4-H Leadership Council							
Other:							
Other:							
Other:							
Other:							
Other:							
Other:							
Other:					 		

Year→								
County Special Awards								
First Timer Record Book Award								
Best Record Book Award								
Community Service Award								
Crowley Dairy Leadership Award								
Secretary Award								
Reporter Award								
Step Beyond Award								
4-H Key Award								
Cloverbud Award								
Youth Leadership Award								
Family, Home & Health Award								
Large Animal Science Award								
Small Animal Sci & Vet Sci Award								
Arts & Communication Award								
Mechanical Science Award								
Natural Resources &								
Environment								
Plant & Soil Science Award								
5 Year Project Award:								
Project Area:								
Project Area:								
Project Area:								
Project Area:								
Project Area:								
Project Area:								
10 Year Project Award:								
Project Area:								
Project Area:								
Project Area:								
Project Area:								
Project Area:								
Project Area:								




Club Activity Summary

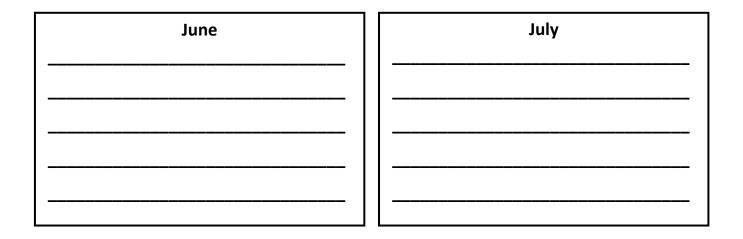



List the 4-H activities in which you participated in at the club level this year. Examples could include: fundraising, picnic, achievement program, recreation, demonstration, etc.

October	November
December	January
February	March

Club Activity Summary Continued










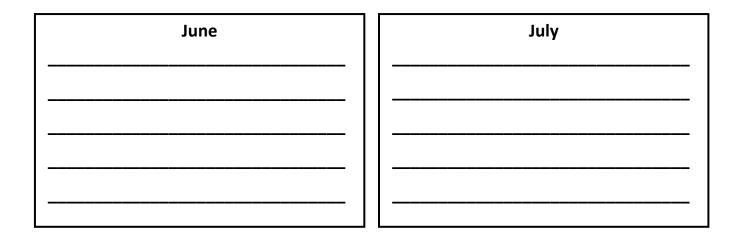


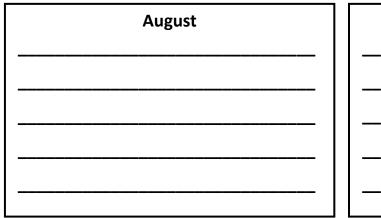
List the 4-H activities in which you participated in at the county, district, state, or national level this year. Examples could include: educational experiences, travel experiences, state teams, camp, etc.

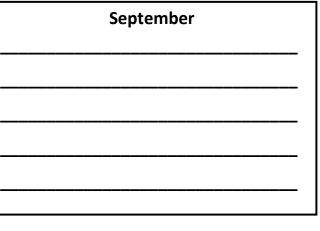
October	November
December	January
February	March

County and Beyond Activity Summary Continued









Activity Story





Select <u>one</u> activity from those you described on the Club Activity Summary Sheet <u>or</u> the County and Beyond Activity Summary Sheet. Expand on that activity by telling your Activity Story. Include some or all of the following information in your Activity Story:

- Describe/illustrate what you learned by participating in this activity.
- Describe/illustrate what you did as a participant in this activity.
- Describe/illustrate the skills you gained and practiced.
- List your goals and describe/illustrate your progress toward your goals.
- Describe/illustrate how you planned and prepared for this activity.
- Describe/illustrate your leadership experiences with this activity, if appropriate.
- Parent comments may be included, but they are optional.

Use any method you wish to tell your Activity Story. Feel free to be creative! Some methods or ideas you may wish to use include:

- Written story: narrative and/or outline
- Photo story: series of photographs with captions
- Newspaper clippings, pictures from magazines and/or catalogs, computer graphics
- Original drawings and/or other original artwork
- Programs from club, county and/or other 4-H events

Please do not include any actual awards (ribbons, plaques, trophies, etc.). Pictures or other graphic representations of awards are acceptable.

To begin your Activity Story, complete the following information:

Name of Activity: _____

Number of years I have participated in this activity (including this year): _____

- You may use the rest of this page to tell your Activity Story if you wish.
- Your Activity Story should be at least 1/2 page in length.
- You are encouraged to add additional pages to tell your Activity Story.



Activity Story



Name of Activity: ______

Number of years I have participated in this activity (including this year): ______



Activity Story Continued





Project Summary



Write a brief description about <u>each</u> 4-H project in which you were enrolled this year. Include details such as items made, animals cared for, fair exhibits completed and so on.

PROJECT:	

PROJ	ECT:	

PROJECT:	 _

I	PROJECT:	

PROJECT:	

L

PROJECT:	 	

PROJECT:	
~	

PROJECT:	

T

Project Story





Select at least one project from those you described on your Project Summary. Expand on that project by telling your Project Story. A Project Story must be completed for each project area you would like to be considered for a county-level award. Include some or all of the following information in your Project Story:

- Describe/illustrate what you learned in this project.
- Describe/illustrate the process you used to make your item(s), care for and train your animal(s) and so on.
- Describe/illustrate the skills you gained and practiced.
- List your goals and describe/illustrate your progress toward your goals.
- Describe/illustrate your leadership experiences in this project, if appropriate.
- Parent comments may be included, but they are optional.

Use any method you wish to tell your Project Story. Feel free to be creative!

Some methods or ideas you may wish to use include:

- Written story: narrative and/or outline
- Photo story: series of photographs with caption
- Newspaper clippings, pictures from magazines and/or catalogs, computer Graphics
- Original drawings and/or other original artwork
- Programs from club, county and/or other 4-H events
- Samples of fabric, yarn and so on

Please do not include any actual awards (ribbons, plaques, trophies, etc.) Pictures or other graphic representations of awards are acceptable.

To begin your Project Story, complete the following information:

Name of Project: _____

Number of years I have participated in this project (including this year): _____

- You may use the rest of this page to tell your Project Story if you wish.
- Your Project Story should be at least 1/2 page in length.
- You are encouraged to add additional pages to tell your Project Story.



Project Story



Name of Project: ______

Number of years I have participated in this project (including this year): ______



Project Story Continued









This form must be completed for one of the projects described on your Project Summary page.

Project Expenses

Item/Animal	Supplies/Equipment	Total Cost
1.		
2.		
3.		
4.		
5.		
6.		
7.		
8.		





This form must be completed for one of the projects described on your Project Summary page.

Project Income

Item/Animal	Income Source	Dollar Value



5 Year and 10 Year Project Story



If you have completed 5 or 10 years in a project area and would like to be considered for a 5 or 10 year county award in your project area, write a <u>full</u> page essay about your project history. Topics in your essay could include: how you have grown in your project, what you have learned in your project, how you have shared your knowledge with others, or what this project means to you.

A **separate** project story must be completed for each 5 or 10 year project award you would like to be considered for.

Project: _____

Number of years in project: _____



Parent/Guardian Reflection



Parent/Guardian, please share your reflections on your child's participation in 4-H this year.

Parent/Guardian Signature: Date:	



General Leader Reflection



General Leader, please reflect on the member's completed record book and 4-H experiences this year.

General Leader Signature: _____ Date: _____



County Level Qualifications Sheet

Requirements to be eligible to receive any county-level record book awards.



- ____ I attended at least as many monthly club meetings as my club bylaws require. (Check with your club leader on this requirement.)
- I attended at least one project meeting in at least one project. (Can be on a club, county or higher level. County project planning meeting, livestock show, sportsmanship session, meeting led by a club project or youth leader, etc.)
- I submitted a neatly and completely done record book, to include all pages filled out: introduction page, table of contents, activities and awards, community service, 4-H story, project record pages for each project taken, photos or clippings as detailed on the score sheet, and leader and parent comments.
- ____ I exhibited at the county fair or at an alternative exhibition.
- I presented a demonstration, talk, or action center in a project, at the club or county level (club meeting, county demonstration contest, county fair, etc.).

Required for grades 9-13:

I completed a Youth Leadership project record, and either had a youth leadership entry at the county fair <u>OR</u> actively led a county activity or function.

> I certify that I have fulfilled all of the requirements above, which are the minimum requirements for any county-level award.

Member Signature: _____

Date: _____